Your Task

Using the images below, please support your child to draw hands on the clock to show the given time.

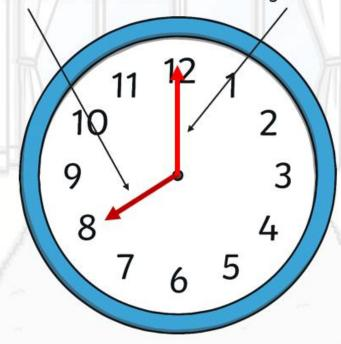
Hours and Minutes

This is the hour hand.

This is the **minute** hand.

It is the shortest hand on the clock.

It is longer than the hour hand.



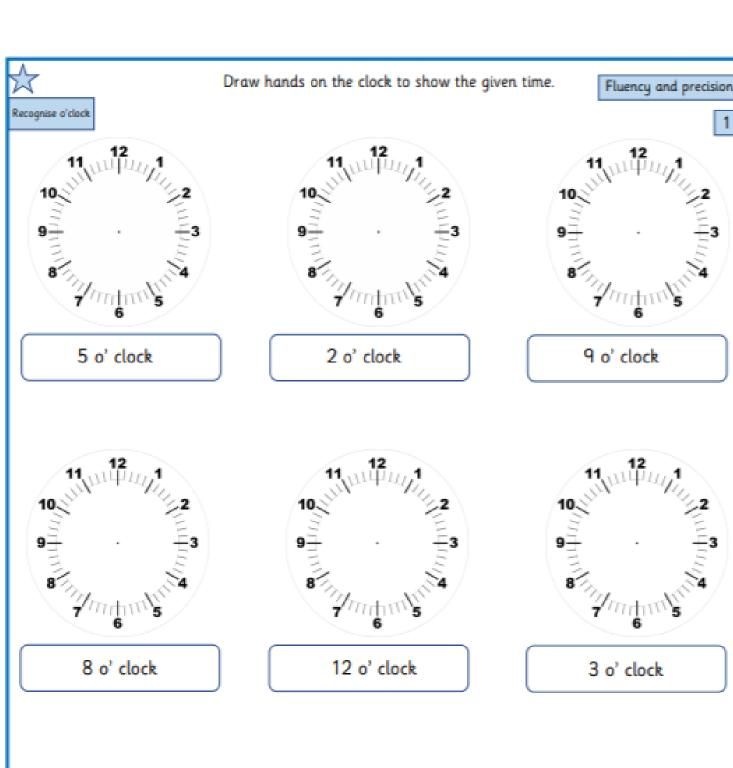
Hours and Minutes

When the minute hand is pointing to 12, it is showing a full hour. We call this time 'o'clock'.



On this clock, the hour hand is pointing at the 8 and the minute hand is pointing to the 12.

This clock is showing that the time is 8 o'clock.





4 o' clock



1 o' clock



7 o' clock

masterfrecurriculum co.uk



Answers

Fluency and precision

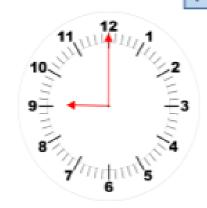
Recognise o'clock



5 o' clock



2 o' clock



9 o' clock



8 o' clock



12 o' clock



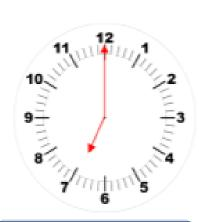
3 o' clock



4 o' clock



1 o' clock



7 o' clock



Fluency and precision

Recognise o'clock



5 o' clock



two o' clock



9 o' clock




8 o' clock



12 o' clock



seven o' clock



eleven o' clock



1 o' clock



four o' clock

moderflecurriculum co.u



Answers

Fluency and precision



5 o' clock



two o' clock



9 o' clock



8 o' clock



12 o' clock



seven o' clock



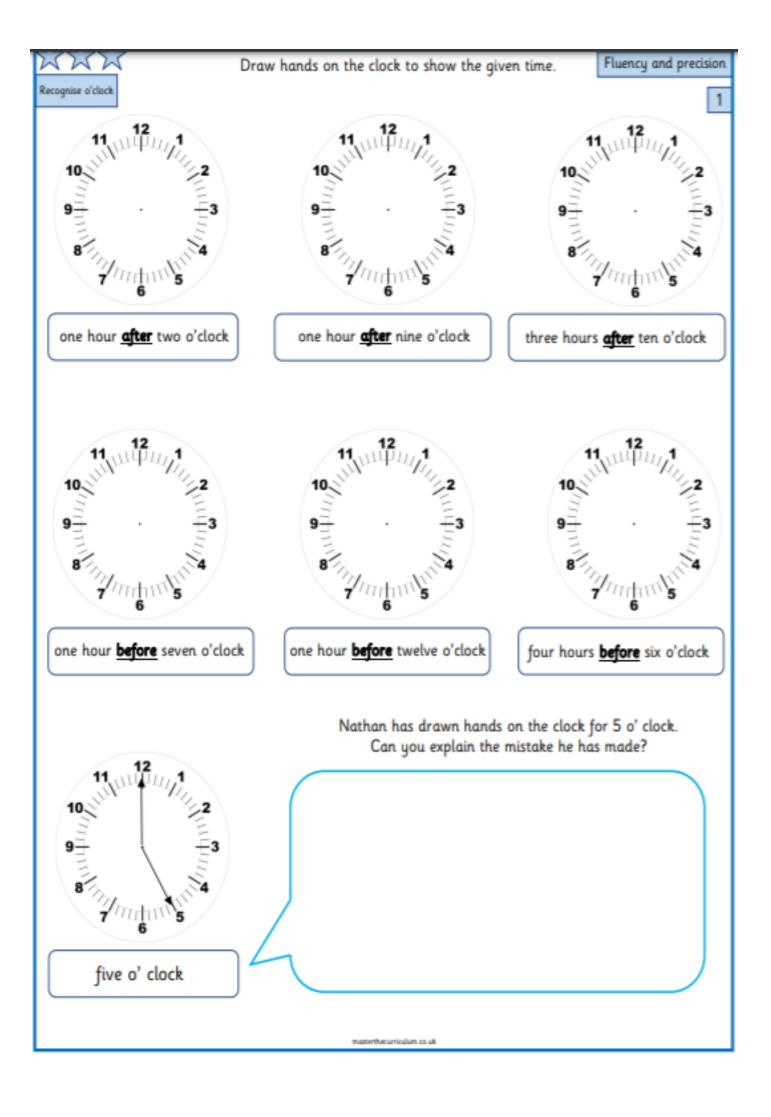
eleven o' clock



1 o' clock



four o' clock





Fluency and precision



one hour after two o'clock



one hour after nine o'clock



three hours after ten o'clock



one hour **before** seven o'clock



one hour **before** twelve o'clock



four hours before six o'clock



five o' clock

Nathan has drawn hands on the clock for 5 o' clock. Can you explain the mistake he has made?

He has drawn two minute hands. His hour hand should be shorter.

masterthecurriculum co.ul