#### How to:

- 1. Follow the steps then write down where you are. Use the map on the next page.
- 2. As a challenge, complete the reasoning and problem solving questions.

## Describing the position of objects.

Watch the following video: https://www.bbc.co.uk/bitesize/clips/zy26sbk

#### Describe position

Beginning at start, follow the steps then write down where you are...


- 1. Take 3 steps right. Where are you?
- 2. Take 1 step right and 2 steps forward. Where are you?
- 3. Take 2 steps right and 1 step forward. Where are you?
- 4. Take 2 steps right and 4 steps forward. Where are you?
- 5. Take 2 steps right. 3 steps forward and 1 step right. Where are you?
- 6. Take 2 steps right, 4 steps forward and 2 steps right. Where are you?

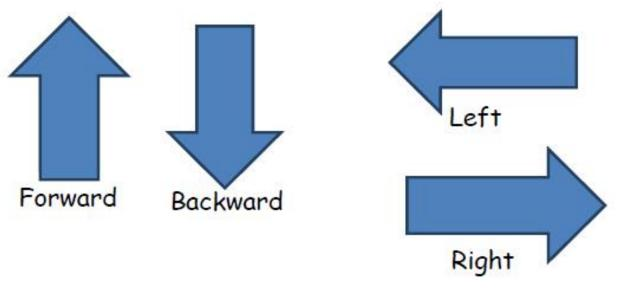
Give your partner instructions to get to these places...

- 1. The party
- 2. The bus stop
- 3. The beach

Remember, you can't go through the aliens!

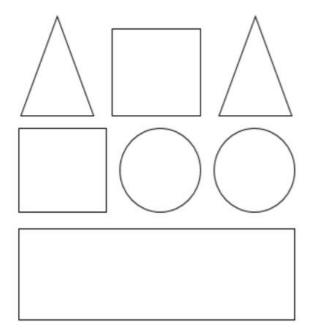
# Giving and Following Directions






## Reasoning and problem solving

Use the clues to colour the shapes.




- The circle in the middle is blue.
- The circle on the right is red.
- The shape up from the right circle is green.
- The shape down from the circles is green.
- The square to the left of the green triangle is red.
- The four-sided shape up from the rectangle is blue.
- The triangle on the left is red.



How many different ways can you describe the position of the 2p coin?





Jack is directly above Alex.

Eva is directly below Alex.

\_\_\_\_\_is to the right of Eva.

There is no-one above Amir.

What are the missing names?

Add people to complete the grid and

describe where they are.

### **Answers**

### Describe position

Follow the steps then write down where you are...

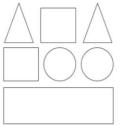
- 1. Take 3 steps right. Where are you? School
- 2. Take 1 step right and 2 steps forward. Where are you? Airport
- 3. Take 2 steps right and 1 step forward. Where are you? Park/Slide
- 4. Take 2 steps right and 4 steps forward. Where are you? Funfair
- 5. Take 2 steps right. 3 steps forward and 1 step right. Where are you? **Shop**
- 6. Take 2 steps right, 4 steps forward and 2 steps right. Where are you? Swimming pool.

Give your partner instructions to get to these places...

- 7. The party- Take 1 step right, 2 steps forward, 1 step left and 1 step forward.
- 8. The bus stop- Take 3 steps right, 1 step forward, 1 step right and 1 step forward.
- 9. The beach-Take 2 steps right, 4 steps forward and 2 steps left.

## Reasoning and problem solving answers





- The circle in the middle is blue.
- The circle on the right is red.
- The shape up from the right circle is green.
- The shape down from the circles is green.
- The square to the left of the green triangle is red.
- The four-sided shape up from the rectangle is blue.
- The triangle on the left is red.

Add people to complete the grid and

describe where they are.



